# Systec® ZHCR®

# DEGASSING VACUUM PUMP AND CONTROLLER

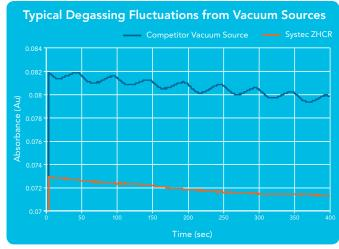


### Zero Hysteresis / Constant Run

The Systec ZHCR (Zero Hysteresis / Constant Run) vacuum pump is designed for membrane degassing of the HPLC mobile phase. Employing a patented closed-loop, micro-stepping, RPM control-strategy permits the pump to run with continuously variable speed, providing quick pull-down at high RPM, and then sustaining a consistent vacuum level at low RPM.

- Patented control eliminates baseline fluctuations
- Inert flow path
- 5+ year lifetime
- Built-in anti-backflow check valves
- Compact

Fluctuations in detector baseline due to changes in vacuum level are eliminated by not having to repeatedly stop and start a single-speed pump. This also greatly reduces wear and noise. The brushless motor enables quiet operation and is appropriate for environments where solvent vapors may be present. Flowpaths are entirely inert and the continuously purged head design allows the pump to start into a full vacuum – vacuum will not be released in the event of a power loss.



Fluctuations in detector baseline of a single-speed pump compared to the patented technology of the Systec ZHCR vacuum pump.\* UV detector baseline fluctuations are minimal when compared to traditional stop and start vacuum sources.

\*Vacuum chamber consists of 480 µL of Systec AF tubing: flow rate is 1 mL/min, eluent is methanol; wavelength is 215 nm.





# Systec® ZHCR®

# TECHNICAL DATA

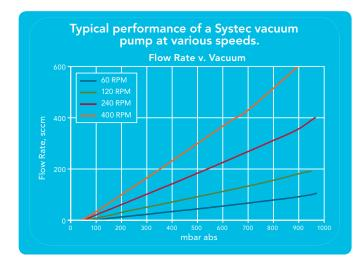
### Vacuum Pump

Air Flow (no vacuum): 650 SCCM @ 400 RPM; 45 SCCM @ 60 RPM
Vacuum Level: <40 mmHg @ 60 RPM (1 SCCM air flow)
Pump-down Time: <1 minute (with 4 MINI degassing channels, 50cc total internal chamber volume)

**Pump Head Continuous** 

Purge Air Flow Rate: 1 SCCM, Primary; 9 SCCM, Secondary Wetted Materials: Polypropylene, PTFE, EPDM Rubber Noise: <52 dB (@ 50 dB ambient)

Expected Lifetime: >5 years (continuous run @ 60 RPM)



### Stepper Motor – Electrical Spec.

Type: Uni-Polar, 1 Amp @ 4.6V DC / phase; 200 steps / rev.
Drive: Micro-stepped, control current set to
425 mA / phase avg. current

Chop Frequency: Approximately 25 kHz

Speed: Continuously Variable. Ranges from 1 RPM to 450 PRM, depending on the deviation

from vacuum setpoint in closed-loop control.

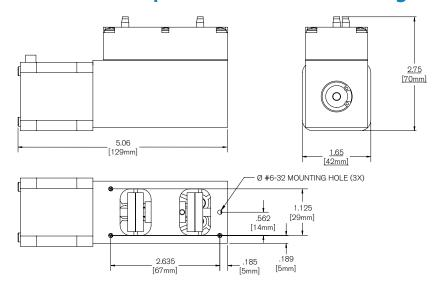
#### **Power Requirement**

15-24VDC: <5 watts Typical. 10 watts peak
Overcurrent Protection Device: 1.10 Amp Hold,
2.20 Amp Trip at 20 °C

#### **Temperature**

- <25 °C rise above ambient with ambient <50 °C in open air
- The 5 watts of heat dissipated will cause varying temperature rise in conditions other than open air.
- The maximum rated temperature of the pump is 75 °C

### **Vacuum Pump Dimensions / Mounting**







## **Pump Control Specifications**

#### **Power Requirements**

• 15-24V DC; <5 watts t ff ypical, 10 watts peak.

#### Vacuum Sensor Calibration Accuracy (NIST Traceable)

 ±0.5% of reading ±2 mmHg absolute over an ambient operating temperature range of 10-35 °C.

#### **Vacuum Validation Output**

Speed: 5mV DC / 0.13 kPa (1 mmHg) absolute from 2.7 to 106.7 kPa (20 to 800 mmHg)

(0.100V DC @ 2.7 kPa (20 mmHg); 4.000V DC @ 106.7 kPa (800 mmHg)).

Accuracy: ±1.0% of reading ±0.010V DC from 20 to 800 mmHg

over an ambient operating temp. range of 10-35 °C.

#### Pump Speed Monitor Output (Test Point on P.C. Board)

Signal: 5mV DC / 1 RPM from 10 to 450 RPM (0.050V DC @ 10 RPM; 2.250V DC @ 450 RPM).

Accuracy: ±3.0% of reading over an ambient operating temp. range of 10-35 °C.

#### **Closed-Loop Control Setpoint**

 6.7 kPa (50 mmHg) absolute (pump runs at high RPM until near setpoint, then speed is varied to maintain a value of 6.7 kPa absolute – load independent).

#### **LED Indicators**

#### LED 1 (Green)

· Power on

#### LED 2 (Yellow)

- Solid on = Normal operation, vacuum level >13.3 kPa (100 mmHg)
- Flashing on 1 sec. / off 2 sec. = Vacuum sensor signal error (Error Code 4 – see below).
- Flashing on 1 sec. / off 1 sec. = Operational error (Codes 1-3). LED 3 (Green)
- Normal operation, vacuum within acceptable operating range.

#### **Errors Detected**

#### 1 - Pumpdown

• Unable to reach 13.3 kPa (100 mmHg) in 5 minutes.

#### 2 - High RPM

 Vacuum (mmHg) x motor speed (RPM) >6000 for more than 2 min. in the running state.

#### 3 - Low RPM

• Motor speed <10 RPM in the running state

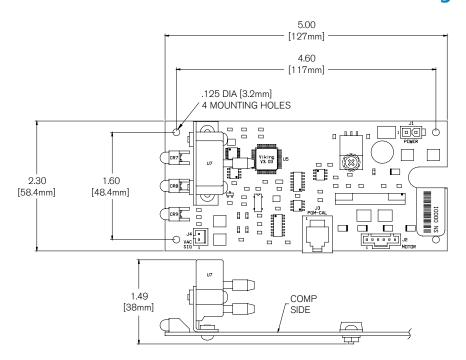
#### 4 - Sensor Signal

 Sensor signal >106.7 kPa (800 mmHg) or sensor signal <1.3 kPa (10 mmHg)

#### **Communications**

 RS-232 communication to a PC is available as an accessory, with enabled communication firmware and customized PC software.

### **Control P.C. Board Dimensions / Mounting**







# Systec® ZHCR®

# **AVAILABLE CONFIGURATIONS**

### Vacuum Controller

Systec Part Number	Vacuum Pump Control type	Vacuum Level (kPa/ mmHg Absolute)	Vacuum Control Type	LED Indicators
9000-1056	Analytical	6.7/50	Closed Loop	3
9000-1053	Analytical	6.7/50	Closed Loop	<del>-</del>
9000-1670	Analytical	6.7/50	Closed Loop	-
9000-1676	Analytical	6.7/50	Closed Loop	-
9000-1054	Analytical	N / A*	Open Loop	3
9000-1057	Preparative	10.7/80	Closed Loop	3

<sup>\*</sup>Pump down at 400 rpm for 10 min, maintains 60 rpm.

Pump / Controller Assembly

		Vacuum Level	v	155 1 2 4		Max. # of Vacuum
Systec Part Number	Control type	(kPa/mmHg)	Vacuum Control Type	LED Indicators	Frame Type	Chambers
9000-6290	Analytical	6.7 / 50	Closed Loop	3	L-Bracket	8

Vacuum Pump

Systec Part Number	Vacuum Pump Control type	Max air Flow <sup>†</sup> (SCCM)
9000-1471	Analytical	3 @ 6.7 kPa Vacuum
9000-1472	Preparative	10 @ 10.7 kPa Vacuum

<sup>†</sup> CH<sub>3</sub>CN is in all degassing channels. Air flow will be improved with other solvents.

Degasser parts

Part number	Description:
9000-1600	Degasser vacuum tubing
9000-1577	Degasser bleed valve



